



| www.dynamoplaygrounds.com |

The Easy

CSK-03-5001

DETAILS

TRACK LENGTH: 36.2 m / 119 ft

TRACK AREA: 98.1 m² / 1056 ft²

AREA INCLUDING BUFFER ZONE: 174.15 m² / 1875 ft²

USER CAPACITY: AT LEAST 7 TO 12 (VARIES BY USER AGE)

MODULES

MD	MDD	MEDX	MESX	MSDX	MSSX	MP15	MF
8	0	2	2	2	2	18	0
TOTAL PI	ECES:						34

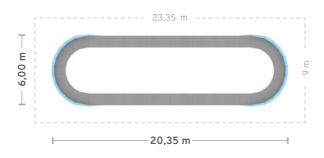
TRANSPORT AND ASSEMBLY



The Big Easy

CSK-03-5002





DETAILS

TRACK LENGTH: 45.2 m / 148 ft

TRACK AREA: 122.1 m² / 1314 ft²

AREA INCLUDING BUFFER ZONE: 210.15 m²/ 2262 ft²

USER CAPACITY: AT LEAST 9 TO 15 (VARIES BY USER AGE)

MODULES

	MD	MDD	MEDX	MESX	MSDX	MSSX	MP15	MF
	12	0	2	2	2	2	18	0
T	OTAL PIE	ECES:						38

TRANSPORT AND ASSEMBLY





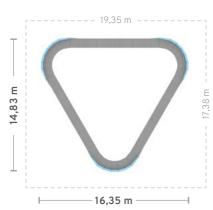
Modular

Pump Tracks

Billi

CSK-03-5003





DETAILS

TRACK LENGTH 46.2 m / 151 ft

TRACK AREA: $242.47 \text{ m}^2 / 2610 \text{ ft}^2$

AREA INCLUDING BUFFER ZONE: 336.3 m² / 3620 ft²

USER CAPACITY: AT LEAST 9 TO 15 (VARIES BY USER AGE)

MODULES


MD	MDD	MEDX	MESX	MSDX	MSSX	MP15	MF
12	0	3	3	3	3	15	0
TOTAL PII	ECES:						39


TRANSPORT AND ASSEMBLY



Enigma

CSK-03-5005





DETAILS

TRACK LENGTH: 51.0 m / 167 ft

TRACK AREA: 137.90 m² / 1475ft²

AREA INCLUDING BUFFER ZONE: 232.45 m² / 2502 ft²

USER CAPACITY: AT LEAST 10 TO 17 (VARIES BY USER AGE)

MODULES


MD	MDD	MEDX	MESX	MSDX	MSSX	MP15	MF
10	1	3	3	3	3	23	0
TOTAL PI	ECES:						46

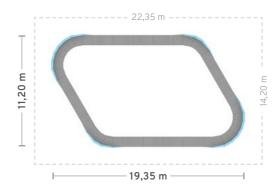
TRANSPORT AND ASSEMBLY



Rhomboid

CSK-03-5004





DETAILS

TRACK LENGTH: 50.0 m / 164 ft

TRACK AREA: $216.72 \text{ m}^2 / 2333 \text{ ft}^2$

AREA INCLUDING BUFFER ZONE: $317.3 \text{ m}^2 / 3415 \text{ ft}^2$

USER CAPACITY: AT LEAST 10 TO 17 (VARIES BY USER AGE)

MODULES


	MD	MDD	MEDX	MESX	MSDX	MSSX	MP15	MF
	12	0	4	4	4	4	12	0
Т	OTAL PII	ECES:						40

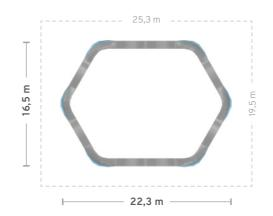
TRANSPORT AND ASSEMBLY



Starburst

CSK-03-5006





DETAILS

TRACK LENGTH: 60 m / 197 ft

TRACK AREA: 370 m² / 3983 ft²

AREA INCLUDING BUFFER ZONE: $493.3 \text{ m}^2 / 5310 \text{ ft}^2$

USER CAPACITY: AT LEAST 15 TO 20 (VARIES BY USER AGE)

MODULES

MD	MDD	MEDX	MESX	MSDX	MSSX	MP15	MF
16	0	6	6	6	6	6	0
TOTAL PII	ECES:						46


TRANSPORT AND ASSEMBLY



Llanos

CSK-03-5007





DETAILS

TRACK LENGTH: $70.0 \, \text{m} \, / \, 230 \, \text{ft}$

TRACK AREA: $322.34 \text{ m}^2 / 3473 \text{ ft}^2$

AREA INCLUDING BUFFER ZONE: $448.3 \text{ m}^2 / 4825 \text{ ft}^2$

SUSER CAPACITY: AT LEAST 14 TO 23 (VARIES BY USER AGE)

MODULES

	MD	MDD	MEDX	MESX	MSDX	MSSX	MP15	MF
	18	0	4	4	4	4	22	2
Т	OTAL PIE	ECES:						58

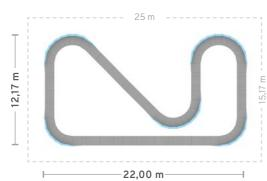
TRANSPORT AND ASSEMBLY



Alps

CSK-03-5008





DETAILS

TRACK LENGTH: 72 m / 236 ft

TRACK AREA: 267.74 m² / 2882 ft²

AREA INCLUDING BUFFER ZONE: $379.25 \text{ m}^2 / 4082 \text{ ft}^2$

USER CAPACITY: AT LEAST 14 TO 24 (VARIES BY USER AGE)

MODULES

MD	MDD	MEDX	MESX	MSDX	MSSX	MP15	MF
12	4	5	5	5	5	27	1
TOTAL PI	ECES:						64

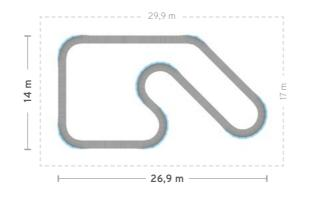
TRANSPORT AND ASSEMBLY



Explore

CSK-03-5009





DETAILS

TRACK LENGTH: 86.0 m / 282 ft

TRACK AREA: 376.6 m² / 4054 ft²

AREA INCLUDING BUFFER ZONE: 508.3 m² / 5471 ft²

USER CAPACITY: AT LEAST 17 TO 28 (VARIES BY USER AGE)

MODULES


	MD	MDD	MEDX	MESX	MSDX	MSSX	MP15	MF
	19	9	6	6	6	6	30	4
7	ΓΟΤΑL PI	ECES:						77

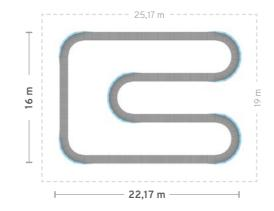
TRANSPORT AND ASSEMBLY



Cookie

CSK-03-5010





DETAILS

TRACK LENGTH: 96.0 m / 315 ft

TRACK AREA: $354.72 \text{ m}^2 / 3818 \text{ft}^2$

Area including buffer zone: $478.2 \text{ m}^2 / 5147 \text{ft}^2$

USER CAPACITY: AT LEAST 19 TO 32 (VARIES BY USER AGE)

MODULES

MD	MDD	MEDX	MESX	MSDX	MSSX	MP15	MF
20	6	5	5	5	5	33	0
TOTAL PI	ECES:						79

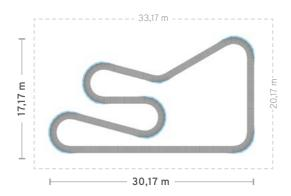
TRANSPORT AND ASSEMBLY



Tour

CSK-03-5011





DETAILS

TRACK LENGTH: 110.0 m / 361 ft

TRACK AREA: 518.02 m² / 5576 ft²

AREA INCLUDING BUFFER ZONE: 669 m² / 7201 ft²

USER CAPACITY: AT LEAST 22 TO 37 (VARIES BY USER AGE)

MODULES


MD	MDD	MEDX	MESX	MSDX	MSSX	MP15	MF
24	3	6	6	6	6	38	3
TOTAL PII	ECES:						92

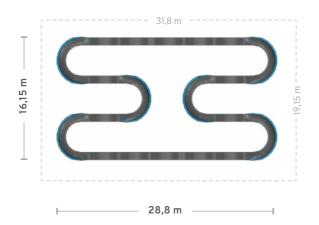
TRANSPORT AND ASSEMBLY



Expert

CSK-03-5012





DETAILS

TRACK LENGTH: 116 m / 380 ft

TRACK AREA: 464 m² / 4995 ft²

AREA INCLUDING BUFFER ZONE: $608.9 \text{ m}^2 / 6555 \text{ ft}^2$

USER CAPACITY: AT LEAST 23 TO 39 (VARIES BY USER AGE)

MODULES

MD	MDD	MEDX	MESX	MSDX	MSSX	MP15	MF
28	0	6	6	6	6	54	2
TOTAL PI	ECES:						108

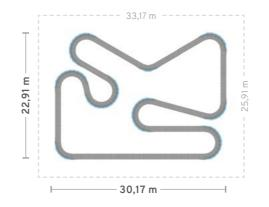
TRANSPORT AND ASSEMBLY



Anaconda

CSK-03-5013





DETAILS

TRACK LENGTH: 155 m / 509 ft

TRACK AREA: 691.19 m² / 7440 ft²

AREA INCLUDING BUFFER ZONE: $859.4 \text{ m}^2 / 9250 \text{ ft}^2$

USER CAPACITY: AT LEAST 31 TO 50 (VARIES BY USER AGE)

MODULES

	MD	MDD	MEDX	MESX	MSDX	MSSX	MP15	MF
	30	6	9	9	9	9	61	3
TOTAL PIECES:								136

TRANSPORT AND ASSEMBLY









DYNAMO INDUSTRIES 661 County Rd 9 Plantagenet, ON K0B 1L0 Canada

TOLL FREE: (800) 790-0034 (Canada & US) PHONE: +1-613-446-0030 info@dynamoplaygrounds.com